

HD PROGRESSIVE

# Tensioned **Descender Electrol**

- Attractive and durable built-in solution with tab-tensioned system for a flat projection screen surface at all times.
- Building in a projection screen efficiently was never this easy. • Easy Serviceability System:
- once installed, the motor and screen surface remain accessible making adjustments and carrying out maintenance possible. The bottom panel and case remain connected to each other.
- Easy to build into existing non-modular ceilings.
- The case and the projection screen surface can be made to exactly the right size and the case is available in any colour for optimal integration into any interior.
- Limit switches are factory set guaranteeing a long life span. The Tensioned Descender Electrol is supplied with a wall switch.
- The projection surface is extremely flat, making it suitable for all types of data and video projection.

## Available dimensions

Minimum width: 180 cm Maximum width: | 340 cm

### Other options


 Radio frequency: Includes built-in radio frequency receiver, making it possible to operate the screen using the supplied remote control.

#### Accessories

- Easy Install Plug and Play Relay Box with Potential-Free Contacts
- Easy Install Plug and Play RF Remote Control
- More on page 58



Perfect integration into the ceiling



Slat bar retracts into the case



Easy Serviceability





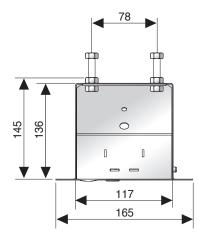







# 2-Step installation Screen Case / Screen Surface Assembly

- Order the screen case separate from the screen surface. Install the Screen Case during the rough-in stages and the Screen Surface Assembly at a later stage preventing any damage.
- The Screen Surface Assembly includes the bottom panel of the screen, motor and screen surface.
- The steel cables of the Projecta Easy Serviceability System easily connect the Screen Surface Assembly to the case ensuring a quick installation.
- Order the case first and decide the aspect ratio and screen surface at a later stage ensuring optimal flexibility.





Screen Case

Screen Surface Assembly

2-Step Installation



### Product: Descender Electrol Installer: De kantoorspecialist Location: Landgoed Zonneoord (Ede, The Netherlands)