#### **Technical Manual**

## **AWC159**

#### **SPECIFICATIONS**

# PROFESSIONAL by HARMAN

#### **ACOUSTIC & ELECTRICAL SPECIFICATIONS:**

Frequency Range (-10 dB): 52 Hz - 20 kHz
 Frequency Range (+/- 3 dB): 80 Hz - 20 kHz

Maximum SPL Output: Direct 8 Ω: 125 dB (peaks of 131

dB).

300 W Tap: 123 dB (peaks of 129

dB).

Rated Impedance:

 Long-Term System Power Rating (IEC, full bandwidth pink noise with 6 dB crest

factor).

• Transformer Taps: 70V:

8 ohms.

500 W (2000 W peak, 2 hrs. 300 W (1200 W peak), 100 hrs.

70V: 300W, 150W, 75W, 38W 100V: 300W, 150W, 75W

#### SYSTEM COMPONENTS:

Grille: 5057507 (Black); 5057496 (Gray)
Low Frequency Driver: Kevlar-reinforced cone with weather

treatment, 75 mm (3 in) voice coil.

#### SYSTEM COMPONENTS: (CONT'D)

• High Frequency Driver: 2408H-2 38 mm (1.5 in) diaphragm and voice

coil diameter, patented high-temperature annular polymer diaphragm, copper-clad

aluminum coil, fluid cooled.

• System D.C. Resistance: 4.8 ohm +/- 0.2 ohm

#### **AURAL SWEEP TEST SPECIFICATIONS:**

A. System Aural Sweep Test: 7 V Input, 50 Hz to 20 kHz

#### PHYSICAL SPECIFICATIONS:

• Dimensions: 486 X 486 X479 mm (19.1

X19.1 X 18.8 in), cabinet 507 mm (19.9 in) depth with

gland nut

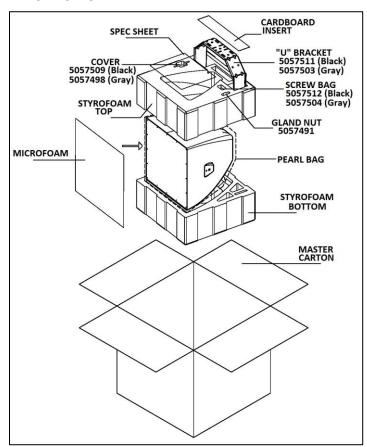
546 mm (21.5 in) including bracket extending to back 20.6 kg (45.5 lb), 23.4 kg

Net Weight: 20.6 kg (45.5 lb), 23.
 with u-bracket

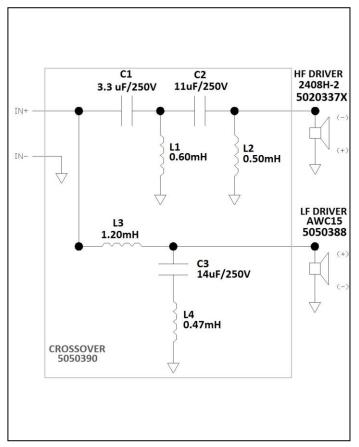
#### WARRANTY INFORMATION:

• Refer to Warranty Statement packed with each product.

#### **PACKAGING:**



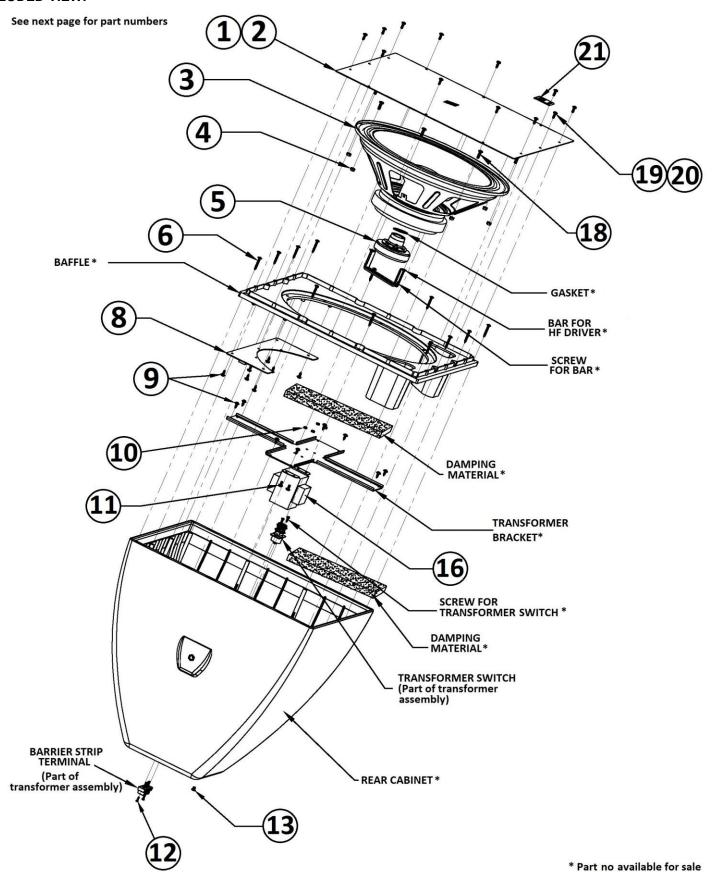
#### WIRING DIAGRAM:



# JBL AWC159 REVA

### **CONTROL AWC159**

#### **EXPLODED VIEW:**



# **CONTROL AWC159**

#### **PARTS LIST:**

	David Massal	Barantudan	Otre
Item	Part Number	Description	Qty.
1	5057496	GRILLE GRAY	1
2	5057507	GRILLE BLACK	1
3	5050388	WOOFER	1
4	5057485	NUT FOR WOOFER	8
5	5020337X	HF DRIVER	1
6	5057484	SCREW FOR BAFFLE TO CABINET	12
8	5050390	CROSSOVER	1
9	5057481	SCREW FOR BRACKET TO CABINET	51
10	5057479	SCREW FOR BRACKET TO TRANSFORMER	4
11	5057463	SCREW FOR TRANSFORMER	4
12	5057454	SCREW FOR BARRIER STRIP TERMINAL	2
13	5057495	SILICONE PLUG	1
16	5050392	TRANSFORMER	1
18	5057486	SCREW FOR WOOFER TO BAFFLE	8
19	5057508	SCREW FOR GRILLE TO BAFFLE (BLACK)	12
20	5057497	SCREW FOR GRILLE TO BAFFLE (GRAY)	12
21	5057487	LOGO	1

#### **DIMENSIONS:**

